

WELCOME PACKET



This Welcome pack is full of useful information.

Please feel free to contact us with any questions or enquiries.





\Box

	4
About us	5
What to expect	6
Our process	7
	8
Faqs	9
Our timeline	10
The design Stages	12
Our client list	14
Questionairre	15-20
Terms & conditions	21



At born interiors we are excited by every project. We will be buzzing with exciting ideas to help you create

We can advise on all aspects of interiors from kitchens to bathrooms to your mastersuite. We will create a cohesive look throughout your home with perfectly curated, fixtures, fittings, tiles, soft furnishings & art that sit in harmony together to create perfect journey for

your home.

your dream interior. We are confident we can make your vision come to life. Providing knowledge and

guidance tailored to your individual budget and taste.

The perfect place to read a book. The calming bedroom space you won't want to leave. We consider everything all you have to do is thrive & live in your perfect space.



ABOUT US

I am passionate about design. I can project manage your interior plans from start to finish. I will consult provide samples, plans & mood boards to bring your design brief to life. I work with a range of exclusive suppliers that span beautifully natural fabrics to intricate embroideries & weaves.

Whether a room in your home or if it is a whole house design I will work closely with you to imagine the perfect interior for your home.

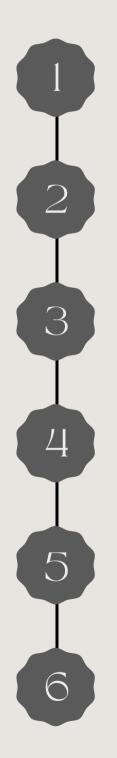
I work with local crafts people to produce beautiful soft furnishings & furniture. I can also design the perfect bathroom & kitchen selecting colours & finishes that compliment and sit in harmony together.

"I spend a lot of time researching trends and keep up to date with the latest most beautiful fabrics & finishes. Andrea works closely with clients to help them see their existing interior assets in new and exciting ways. By reimaging rooms, soft furnishings and furniture with her expert eye, she can revamp and update homes without it costing the earth.

Rather than following the trends dictated by mass production, her designs are unique to each client, even extending to her creating beautiful nature-inspired mural art on walls. I also work with local galleries to curate beautiful pieces on your walls.

Andrea believes that because she works so closely with her clients to reflect their tastes and personality, she gives them beautiful interiors with longevity.

OUR PROCESS



Intial Consultation we will meet & discuss your individual requirements, chat about, styles colours &get a feel for how you would like to use the space.

1st Design Stage from your brief we will complete a full floor plan layout of all aspects of your interiors. we will provide 2D & 3D plans and renderings with design solutions to include furniture layouts, lighting arrangements and joinery.

2nd Design Stage We will develope Mood Boards, source samples of all the prosposed materials and finishes. Provide 3D photorealistic images of the finalised materials. This allows you to visualise how your space comes to life.

3rd Design Stage agree a budget & create a detailed proposal of all items required to complete your project this involves working closely with relevant suppliers & subcontractors.

Project Realisation Sign of on all items required for your project & place orders.

Installation working closely with you we will create a plan of works to ensure the smooth completion & install of your design.including a final snagging to deliever the best possible result.







getting your design just right. the correct balance of style & comfort.

FAQS

- **Q** Can I complete one room at a time?
- A Absolutely we can work to your pace & budget.
- **Q** How long is the design process?
- A This varys depending on the scope of the project but generally estimates 2-3 weeks to create the design plan and put the presentation together.
- **Q** How long does it take for install?
 - Again this varys but once we have construction
- A prices, quotes for custom items & all samples are approved. It takes about 10 weeks before we are ready to install.
- **Q** Can you design something in my style?
- A Yes design is subjective and our goal is to bring to fruition spaces you've been thinking of bringing our design eye to the overall project.
- **Q** What if you present something I don't like?
- We work very hard to create design plans that we know
- A you will love but our design tools allow us to show you very quickly how a different colours or flooring
- **Q** I want that finished out look?How do the accessories work?
- A We can set a budget for accessories everything from coasters, trays, picture frames. vases etc... we will place all of this for you.
- **Q** Will the design be durable/practical?
- A Yes we cash source durable pretreated fabrics with advanced technology in stain resistance, durable construction. We will choose fabrics that best suit your needs.









Make anything possible

Create magic moments in your home.



STAGE 1

Ist Design Stage from your brief we will complete a full floor plan layout of all aspects of your interiors. we will provide 2D & 3D plans and renderings with design solutions to include furniture layouts, lighting arrangements and joinery.





STAGE 2

2nd Design Stage We will develope Mood Boards, source samples of all the prosposed materials and finishes. Provide 3D photorealistic images of the finalised materials. This allows you to visualise how your space comes to life.

STAGE 3

3rd Design Stage agree a budget & create a detailed proposal of all items required to complete your project this involves working closely with relevant suppliers & subcontractors.

SUPPLIER LIST



Premium Suppliers

We work with the finest suppliers & manufacturers. Local & international to find the perfect furnishings for your home.



KILLYMOON LIVING















QUESTIONAIRRE

Name				
Address				
Phone				
Email				
Do you wish to	sign up to r	eceive our newsle	etter and re	ceive
exclusive deals	?	Yes	No	
REFERRAL SO	URCE*			
Home advisor	Thumbtac	k Houzz	Fac	ebook
Instagram	Pinterest	Family/Frie	nds Inte	ernet
Others				
START DATE*		COMPLETIC		
SERVICE REQU	JESTED*			
PROJECT SIZE				
One Room	Two Room	Three Room	Four Roc	om or more
Rent	Own			
PREFERRED	CONTACT	[* Call	Text	Email

ROOM SERVICING* Living Room Dining Room Kitchen Pantry Bathroom Nursery Kid's Bedroom Office Master Bedroom Others **BUDGET* PROJECT TYPE*** Residential Commercial Hospitality Multi-Family **CONTRACTOR OR ARCHITECT*** Contractor Architect Both WHO PETS* CHILDREN* ENTERTAIN* Yes NO Yes NO Yes NO WHAT DO YOU LIKE ABOUT THE CURRENT SPACE?*

WHAT TO YOU DISLIKE ABOUT THE CURRENT SPACE?*

HOW WILL YOU BE U	SING THE SP	ACE?*	
WHO WILL BE USING	THE SPACE?	*	
WHAT IS YOUR DESIG	SN STYLE?*		
Mid-Century Modern	Modern	Contemporary	Transitional
Traditional	Farmhouse	Country	Industrial
Coastal	Bohemian	Eclectic	Minimal
Shabby Chic	Rustic	Vintage	Retro
Hollywood Glam	Other		
WILL YOU BE PURCH	ASING NEW F	URNITURE?*	
Yes	No	Both	
WHAT ITEMS DO YOU	REQUIRE FO	OR THIS SPACE?*	•
WHERE DO YOU SHO	P FOR FURN	TURE/HOME DE	COR?*

IS THERE A MUST HAVE OR PRIORITY FOR TI	HIS SPACE?*
IS THERE A COMMON COLOR PALETTE IN YOU WHAT?*	OUR HOME? IF SO
WHAT COLORS ARE YOU DRAWN TO?*	
Neutrals Dark Bold & Bright Warm Colors	(red, brown, orange)
Cool Colors (blue, green, grey)	
IS THERE COLOR THAT SHOULD NOT BE USE	D?*
WHAT METAL FINISH ARE YOU DRAWN TO?*	k
Silver Bronze Gold Brass	S Chrome
Brushed Nickel Matte Black Other	
WHAT FABRICS ARE YOU DRAWN TO?*	
Solid Patterns Both	

WHAT STORAGE DO YOU REQUIRE?
LIGHTING PREFERENCES BEDSIDE, DRESSING AREA, KITCHEN, BATHROOM
FLOORING PREFERENCES TILES, REAL WOOD, ENGINEERED WOOD.


ADDITIONAL COMMENTS OR CONSIDERATIONS











THANKS

I am excited to start work on your project.



"

Your Home Made Perfect

www.borninteriors.net

WWW.BORNINTERIORS.NET
ANDREA@BORNINTERIORS.NET

07921901007